

EMBEDDED INSURANCE

SURVEY: SINGAPORE

A consumer-focused case for transaction-based offers from Banks, Neobanks and Fintechs.

This report from embedded insurance leader Cover Genius and Momentive.ai (the research company of SurveyMonkey) examines consumer interest in a new model of insurance distribution where banks, neobanks and other fintechs offer insurance based on transactional data. The report is based on a survey conducted in May-June 2021 of 500 census-balanced bank customers in Singapore.

The report is part of a global series that includes Canada, Brazil, UK, Germany, Spain, Italy, France, Australia, Singapore, India, Thailand, Korea, Indonesia and the US. To qualify for the survey, respondents had to have a primary bank account. The respondents answered up to 20 questions concerning 14 types of life events, activities or major purchases experienced in the last 12 months and asked about related insurance decisions and their interest in novel embedded insurance offers. In-depth country studies of 13 different insurance product lines are also available at <u>covergenius.com/resources</u>.



INTEREST IN BANK-EMBEDDED INSURANCE OFFERS, BY INSURANCE LINE & BANK TYPE

[Type of financial institution where you have your primary banking account] "If your bank offered insurance based on your transaction activity, how interested would you be in allowing your bank to make these offers?"

Any type of insurance offers (n=<50 & 490 & 513)



Extended warranty for expensive personal electronic products (n=<50 & 131 & 140)

34.8%		
26.9%		
27.3%		

Commercial insurance for income received from a short-term rental site (n=<50 & 93 & 101)

34.8%			
19.0%			
19.7%			

Artwork coverage (n=<50 & 112 & 120)

34.8%		
22.9%		
23.4%		

Landlord insurance (n=<50 & 95 & 102)



Coverage for expensive home furnishings or appliances (n=<50 & 135 & 144)



Coverage for expensive personal items e.g. jewellery

(n=<50 & 124 & 130)

21.7%		
25.5%		
25.3%		

Health insurance (n=<50 & 125 & 132)



Life insurance (n=<50 & 104 & 112)

34.8%			
21.2%			
21.8%			

Pet insurance (n=<50 & 87 & 95)




Renters insurance (n=<50 & 96 & 104)

34.8%			
19.8%			
20.5%			

Auto insurance (n=<50 & 137 & 149)

52.2%		
28.0%		
29.0%		

Travel insurance (n=<50 & 168 & 182)



Home & contents insurance (n=<50 & 145 & 152)



Кеу	
 Digital-only bank customers 	
 Traditional bank customers Entire sample 	

REASONS FOR INTEREST IN BANK-EMBEDDED INSURANCE OFFERS

[Extremely or very interested] "Why would you be interested in allowing your bank to make these offers?"



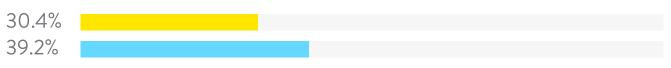
It is an easy and convenient way to get this type of protection

47.8%		
50.0%		

Other

0.0%			
0.2%			

The cost of the protection would be better



They can tailor the insurance or warranty protection for me because of the information they have

43.5%		
43.9%		

```
Key
Digital-only bank customers
Traditional bank customers
```

THE EXPERIENCE FACTOR IN BANK-EMBEDDED INSURANCE OFFERS

[Experienced any of the major life events during the last 12 months] "If your bank offered insurance based on your transaction activity, how interested would you be in allowing your bank to make these offers?"

Any type of insurance offers (n=344 & 169)

70.4%			
40.1%			

Offer for commercial insurance because you started receiving deposits from a short-term rental site (n=<50 & 487)

53.9%			
17.9%			

Offer of life insurance because you purchased products for infants (n=<50 & 473)

32.5%			
20.9%			

Offer for an extended warranty because you purchased an expensive personal electronic product (n=190 & 323)

31.8%		
24.7%		

Offer for coverage because you purchased expensive artwork (n=<50 & 490)

52.5%		
22.0%		


Offers of homeowners insurance because you bought a new property (n=45 & 468)

44.4%		
28.2%		

Offer of auto insurance because you bought a new car (n=55 & 458)

50.9%		
26.4%		

Offer of travel insurance because you purchased airfare or paid for hotel rooms in international geographies (n=<50 & 478)



Offer of coverage because you purchased expensive personal items (n=88 & 425)

38.6%			
22.6%			

Offer of pet insurance because you purchased or paid an adoption fee or started purchasing pet supplies (n=<50 & 473)

50.0%	
15.9%	

Offer of coverage because you purchased an expensive home furnishing or appliance (n=94 & 419)

42.6%			
24.8%			

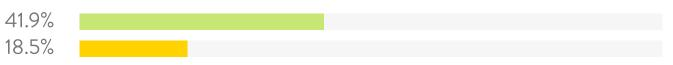
Offer of health insurance because you purchased products for infants (n=<50 & 473)

40.0%			
24.5%			

Offer for renters insurance because you started making regular **rent payments** (n=<50 & 485)

50.0%		
18.8%		

Offer for landlord insurance because you started receiving regular rent payments (n=47 & 466)



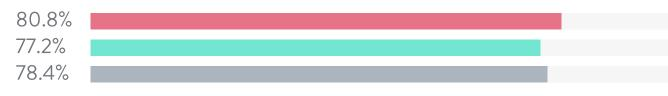
Key



TRADITIONAL INSURANCE CUSTOMERS' INTEREST IN BANK-EMBEDDED OFFERS, BY INSURANCE SOURCE AND LINE

[Purchased insurance from a carrier or agent in last 12 months] "If your bank offered insurance based on your transaction activity, how interested would you be in allowing your bank to make these offers?"

Any type of insurance offers (n=368 & 145 & 513)



Extended warranty for expensive personal electronic products (n=90 & 50 & 140)

39.7%	
34.5%	
36.2%	

Commercial insurance for income received from a short-term rental site (n=55 & 46 & 101)



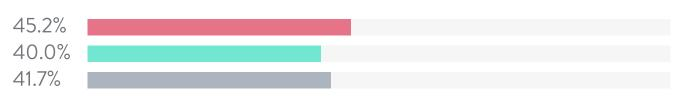
Artwork coverage (n=71 & 49 & 120)

34.2%	
33.8%	
33.9%	

Landlord insurance (n=65 & <50 & 102)



Coverage for expensive home furnishings or appliances (n=86 & 58 & 144)

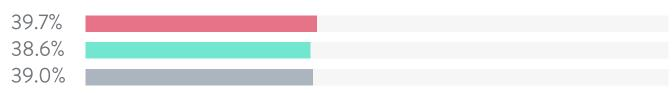


Coverage for expensive personal items e.g. jewellery

(n=81 & 49 & 130)

39.7%	
33.8%	
35.8%	

Health insurance (n=76 & 56 & 132)



Life insurance (n=58 & 54 & 112)

31.5%		
37.2%		
35.3%		

Pet insurance (n=51 & <50 & 95)



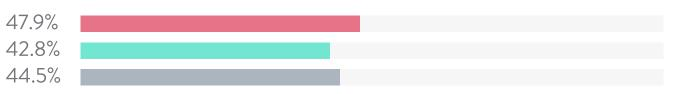
Renters insurance (n=57 & 47 & 104)

35.6%			
32.4%			
33.5%			

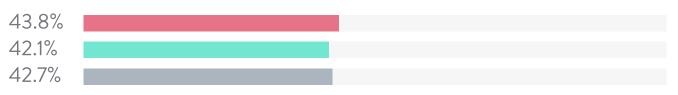
Auto insurance (n=86 & 63 & 149)

42.5%		
43.4%		
43.1%		

Travel insurance (n=120 & 62 & 182)



Home & contents insurance (n=91 & 61 & 152)



Key

- Non-traditional insurance customers
 - Traditional insurance customers
- Entire sample

INTEREST IN BANK-EMBEDDED INSURANCE OFFERS, BY INSURANCE LINE

"If your bank offered insurance based on your transaction activity, how interested would you be in allowing your bank to make these offers?"

Any type of insurance offers (n=513)

63.4%

Offer for commercial insurance because you started receiving deposits from a short-term rental site (n=<50 & 101)

70.0%		
18.3%		

Offer of life insurance because you purchased products for infants (n=<50 & 112)

 36.4%

 20.3%

Offer for an extended warranty because you purchased an expensive personal electronic product (n=189 & 140)

43.8% 25.4%

Offer for coverage because you purchased expensive artwork (n=<50 & 120)

 55%

 21.8%

Offer of pet insurance because you purchased or paid an adoption fee or started purchasing pet supplies (n=<50 & 95)

Offers of homeowners insurance because you bought a new property (n=45 & 152)

45.0%			
27.6%			

Offer of auto insurance because you bought a new car (n=55 & 149)

 51.0%

 27.0%

Offer of travel insurance because you purchased airfare or paid for hotel rooms in international geographies (n=<50 & 182)



Offer of coverage because you purchased expensive personal items (n=88 & 130)

60.5%		
23.6%		

Offer for renters insurance because you started making regular rent payments (n=<50 & 104)



Offer of coverage because you purchased an expensive home furnishing or appliance (n=94 & 144)

50.8%		
26.1%		

Offer of health insurance because you purchased products for infants (n=<50 & 132)

38.2%			
24.0%			

•			
57.1%			
19.1%			
12.1/0			

Offer for landlord insurance because you started receiving regular rent payments (n=<50 & 102)

55.0%			
18.5%			


Key

Respondents who purchased selected insurance from their bank

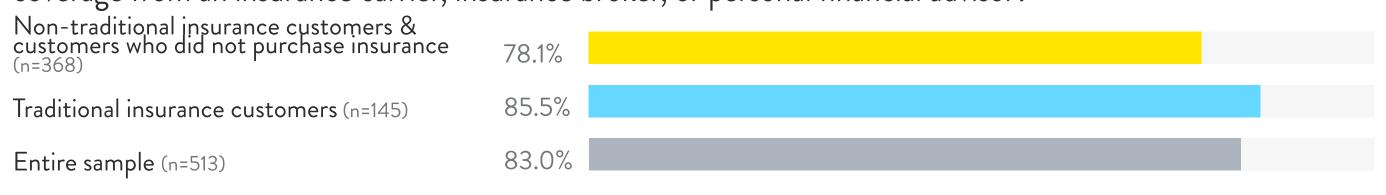
Entire sample

OVERALL PREFERENCE FOR BANK-EMBEDDED OFFERS VERSUS TRADITIONAL INSURANCE, BY BANK TYPE & INSURANCE SOURCE

[Type of financial institution where you have your primary banking account] "In future, would you prefer to receive insurance offers from your primary bank, based on your transactions, as opposed to externally sourcing coverage from an insurance carrier, insurance broker, or personal financial advisor?"



[All respondents incl. purchased insurance from traditional source] "In future, would you prefer to receive insurance offers from your primary bank, based on your transactions, as opposed to externally sourcing coverage from an insurance carrier, insurance broker, or personal financial advisor?"



INTEREST IN BANK-EMBEDDED OFFERS FROM BUSINESS BANK USERS AND USERS OF FINTECH APPS

[Uses Fintech Apps at least once per month or have business bank accounts] "If your bank offered insurance based on your transaction activity, how interested would you be in allowing your bank to make these offers?"

Business banking users (i.e. have a business bank account or loan) are extremely or very interested in transaction based offers (n=197) 72.6%

Instalment payment users (e.g. hoolah) are extremely or very interested in transaction based offers (n=<50)

75.0%
Investing account users (e.g. IG, TD Ameritrade) are extremely or very interested in transaction based offers (n=99)
75.8%

Mobile wallet users (e.g. Apple Pay) are extremely or very interested in transaction based offers (n=299)

71.2%

Accounting software users (e.g. Hignix, Sage, Xero, Quickbooks) are extremely or very interested in transaction based offers (n=<50)

86.2%